Make a fluttery butterfly

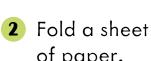
Wave it up and down and watch its wings flutter!

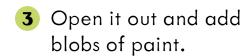




Paint a cardboard tube and let it dry.

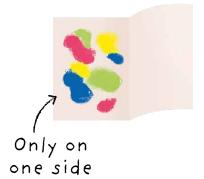








of paper.

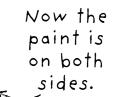


Fold the paper and press down...



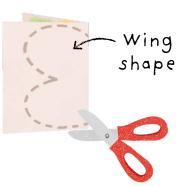
7 Unfold.





6 Let it dry, then fold and cut it like this.









8 Stick the wings onto the tube.





9 Draw a face.



Glue paper strips for feelers inside the tube.









You could attach a stick or pencil to hold.

